2~8 ℃ Pharmacy Refrigerator





FEATURERS



Fast pull down

Real forced air cooling system



2 temp. simulation boxes

Accurately detect the temperature of



Suction circulation system

2 big fans with less temp. flutuation & better uniformity



Universal castor wheels

Proven heavy-duty lockable castors



Lockable doors

3 Standard locks with keys for 3 doors



Variable space

7 types of alarm

Audible and visual alarms

Adjustable shelves and basket



Eco-friendly

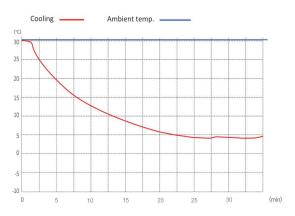
CFC-free refrigerant and energy-saving

High-quality steel materials


Antibacterial and corrosion resistant

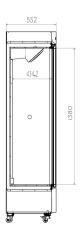
Precise temp. control

Temp. control accurate to 0.1°C

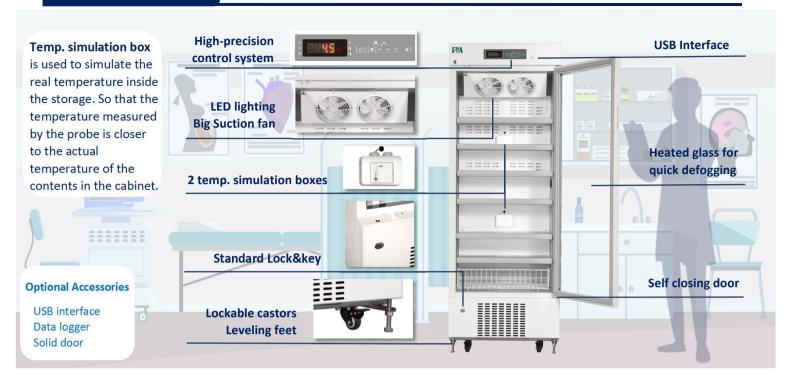


MPC-5V415 Pull Down Curve





STRUCTURE





High/low temp. alarm

Condenser fault alarm

Backup battery failure alarm

Thermostat failure alarm

Door ajar alarm

Power failure alarm

Ambient Temperature





Real forced air circulation and excellent refrigeration system pull down the chamber temperature from 25°C to 5°C in 26 minutes (at ambient temp. 25°C). And keep the chamber with good temperature uniformity

PARAMETER

| Performance | | Refrigeration System | | Alarms | |
|---|--------------------|--------------------------------------|-------------------------|----------------------------|----------------------|
| Cooling method | Forced Air Cooling | Refrigerant | R290 | High/low temperature | Υ |
| Defrost | Auto | Temp. controller | Microprocessor | Power failure | Υ |
| Shelf/drawer | 6/1 | Sensor | NTC | Thermostat failure | Υ |
| Temperature range | 2℃~8℃ | Display | Digital display | Backup battery failure | Υ |
| Ambient temperature | 10~32℃ | External material | SPCC sprayed steel | Door ajar | Υ |
| NT./GT. | 120/133 | Capacity (L/cu.ft) | 416/14.7 | Ambient Temperature | Υ |
| Noise (db) | 50 | Compressor QTY | 1 | Condenser fault | Υ |
| Electrical Data | | Dimensions | | Other | |
| Voltage frequency(V/Hz) 220V 50Hz/60Hz | | Package size(W*D*H)(mm) 890*655*2100 | | Inside door | 6 shelves + 1 basket |
| Power (W) | 280W | Exterior size(W*D*H)(r | nm) 800*552*1940 | Remote alarm port | Optional |
| Current (A) | 1.7A | Interior size(W*D*H)(n | nm) 685*429*1380 | Access port QTY/Dia. | 1/25mm |
| Power consumption | 3.97kWh/24h | СВМ | 1.22 | Internal material | SPCC sprayed steel |