# MDF-25V328E

### -25°C MEDICAL DEEP FREEZER





### **FEATURERS**



### Fast pull down

Better cooling performance



### **Coil evaporator**

Better temperature uniformity



### **Inner-door design**

4 individual inner door



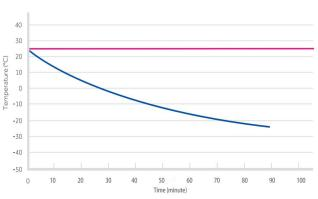
#### **Universal castor wheels**

Proven heavy-duty castors with brake



#### **Lockable doors**

Standard locks with keys



MDF-25V328E Pull Down Test at Ambient



### **High-quality steel materials**

Antibacterial and corrosion resistant



### Precise temp. control

Temp. control accurate to 0.1°C



### 5 types of alarm

Audible and visual alarms



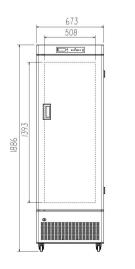
### Variable space


Height adjustable shelves



### **Eco-friendly**

CFC-free refrigerant and energy-saving





# **STRUCTURE**



# **PARAMETER**

Performance		Refrigeration System		Alarms	
Cooling method	Direct Cooling	Refrigerant	R290	High/low temperature	Υ
Defrost	Manual	Temp. controller	Microprocessor	Power failure	Υ
Shelf/drawer	Shelves/5	Sensor	NTC	Sensor error	Υ
Temperature range	-10℃~-25℃	Display	Digital display	Controller failure	Υ
Ambient temperature	10~32℃	External material	SPCC sprayed steel	Door ajar	Υ
Noise (db)	46	Compressor QTY	1	Power failure backup	8 hours
Electrical Data		Dimensions		Other	
——————————————————————————————————————			HSIOHS		
Voltage frequency( V/Hz)	220V 50Hz/60Hz	Package size(W*D*H)(mm)	750*760*2030	Inner door Qty	5
Power (W)	180W	Capacity (L/cu.ft)	328/11.6	Remote alarm port	Optional
Current (A)	1.4A	Exterior size(W*D*H)(mm)	690*680*1900	Access port QTY/Dia.	1/25mm
Power consumption	3kWh/24h	Interior size(W*D*H)(mm)	508*455*1393	Internal material	SPCC sprayed steel